# **DATA SHEET**



## PD-FLAT 360i/6 mini DALI

Order description Item number GTIN

PD-FLAT 360i/6 mini DALI EP10427503 4015120427503





















### **Product description**

- Presence detector with 360° field of detection for ceiling mounting
- $\bullet\,$  Range of up to 6m in diameter at a recommended installation height of 3 m
- flat lens with an installation height of only 3 mm
- Automatic light control of DALI electronic ballasts to achieve a constant brightness level, depending on presence and natural light (with DALI-output)
- Can be combined with DALI push buttons
- HVAC and potential-free contact possible in conjunction with DALI switch from ESYLUX

### Technical data

GENERAL	
Special product features	Twilight switch
Conformity	CE, RoHS, WEEE
Warranty	5 years
ATTACHMENT	
Installation type	Recessed mounting
Installation position	Ceiling
Installation dimension	Installation depth: 45 mm, Ø 25 mm
HOUSING	
Dimensions	Height/Depth 48 mm, Ø 33 mm
Weight	22 g
Material	UV-stabilised PE
Protection type	IP55
Permissible ambient temperature	0 °C+50 °C
Relative humidity	5 - 95 %, non-condensing
Colour	Opal matt
Connection	2,5 mm² / 1,5 mm²
ELECTRICAL VERSION	
Protection class	III
Nominal voltage	9,5 - 22,5 V
Power consumption	0,3 W
Power consumption	12 mA
SENSORS	
Detection angle	360°

Detection range diagonally	Ø 6 m
Detection range presence	Ø 2,5 m
Field of detection	up to 28 m²
Recommended installation height	3 m
Max. mounting height	3 m
Light measurement	mixed light
Level of brightness	10 - 2000 lx
Number of light channels	1
Number of switching contacts	2
Push button input HVAC	false
Slave input	yes, via DALI
Fully automatic	yes
Semi-automatic	yes
constant lighting control	true
Switching delay from "dark to light" [s]	300 s
Switching delay from "light to dark" [s]	30 s

#### CONTROL Channel 1 Lighting Interface Switching/Dimming Contact Bus system Switch-off delay time disabled/approx. 1 minute - 240 minutes Orientation light 10 % to 40 % luminous efficiency Switch-off delay time, orientation light $\ disabled/approx.\ 1\ minute-240\ minutes$ Orientation light 10 % to 40 % luminous efficiency Switch-off delay time, orientation light disabled/approx. 1 minute - 240 minutes Bus voltage 9.5-22.5 V DC Master/slave function true

# **DATA SHEET**



## PD-FLAT 360i/6 mini DALI


Order description Item number GTIN

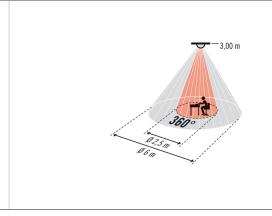
PD-FLAT 360i/6 mini DALI EP10427503 4015120427503

constant lighting control	true
Manual override	ves. via IR

Light channel	DALI
DALI output 1	DALI bus / Broadcast

## Scale drawing Field of detections

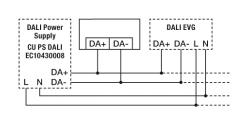




Operating area approx. Ø 2.5 m

Passage area / diagonally to detector approx. Ø 6 m

## Circuit diagram Circuit diagram



Standard operation Master/Slave mode