

#### **LED** pulse counters

### 2 counters with separate scaling (DC)

Codix 52T



The Codix 52T is a voltage powered dual pulse counter with a common input and separate scaling, for fast and slow count pulses, with 6-digit LED display for NPN, PNP input signals and display switching between A and B.









DIN front bezel













Pulse counter/ Totalizer

Input type

**Powerful** 

- Fast count input input frequency max. 60 kHz.
- Robust housing IP65 protected.
- · Very bright LED display, 8 mm high.
- · Single channel dual totalizer
  - programmable for positive (PNP) or OV (NPN) switching input pulses.
  - fast count inputs with an input frequency of max. 60 kHz, can be damped to 30 Hz for mechanical contacts.
- Short start-up time detects input pulses just 16 msec after being switched on => no pulses are lost with a simultaneous motor start-up.

### **User-friendly and universal**

- Large keys can also be operated when wearing gloves.
- Simple uniform menu-driven programming and operation possible to enter the programming also during operation with a confirmation prompt.
- Individually programmable scaling for both counters multiplication and division factor (0.0001...99.9999), to display corresponding units in, for example, litres, length or packaging
- · Simple display switching between counters 1 and 2.
- · DC supply voltage.
- · As an alternative to the HTL units, models are also available with a fixed signal level threshold >4 V DC for use with TTL signals.
- Reset manual or electrical, programmable separately for both counters (the reset can also be locked out).

#### Order code 6.52T 012

- a Input switching level
- 0 = Standard (HTL)
- A = Fixed level LOW 0 ... 2 V DC HIGH 4 ... 30 V DC

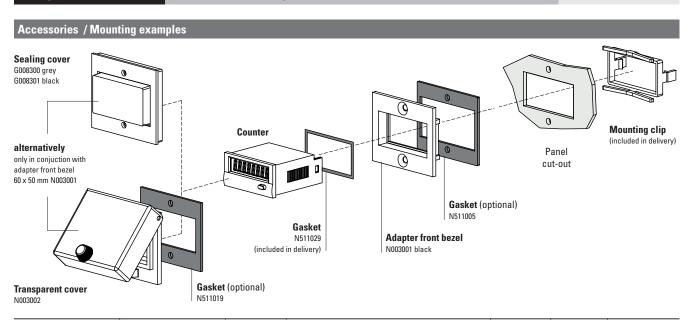
Delivery specification

- Counter
- Mounting clip
- Front bezel for screw mounting (T008181) 56 x 40 mm [2.20 x 1.57"], panel cut-out 50 x 25 mm [1.97 x 0.98"]
- Front bezel for clip mounting (T008180) 53 x 28 mm [2.09 x 1.10"], panel cut-out 50 x 25 mm [1.97 x 0.98"]
- Gasket
- Instruction manual, multilingual



LED pulse counters 2 counters with separate scaling (DC)

Codix 52T



		Type / size	Description		Order no.	suitable gasket
Adapter front bezel		53 x 28 mm [2.09 x 1.10"]	for cut-out 50 x 25 mm [1.97 x 0.98"] to cut-out 45 x 22.2 mm [1.77 x 0.94"]	grey black anthracite	T008164 T008165 T008180	N511015
		56 x 40 mm [2.20 x 1.57"]	for cut-out 50 x 25 mm [1.97 x 0.98"] to cut-out 45 x 22.2 mm [1.77 x 0.94"] screw mounting	black anthracite	T008161 T008181	N511045
		72 x 36 mm [2.83 x 1.42"]	for cut-out 68 x 33 mm [2.68 x 1.30"] to cut-out 45 x 22.2 mm [1.77 x 0.94"]	black and silver anodised as set	162704Set	-
	L	60 x 50 mm [2.36 x 1.97"]	for cut-out 54 x 29 mm [2.13 x 1.14"] to cut-out 45 x 22.2 mm [1.77 x 0.94"] screw mounting	black	N003001	N511005
		48 x 48 mm [1.89 x 1.89"]	for cut-out 45 x 45 mm [1.77 x 1.77"] to cut-out 45 x 22.2 mm [1.77 x 0.94"]	black	T008883	-
Sealing cover IP65		K1	only in conjuction with adapter front bezel 60 x 50 mm N003001	transparent / grey transparent / black	G008300 G008301	-
Transparent cover IP65		1 Dv (mounted on bezel)	cover lockable, for cut-out 54 x 29 mm [2.13 x 1.14"], only in conjuction with adapter front bezel 60 x 50 mm N003001	transparent / black	N003002	N511019
Gasket counter			48 x 24 mm (for installation in adapter front bezel) 49 x 25 mm		N511029 N511034	
Mounting frame		cut-out 50 x 25 mm [1.97 x 0.98"]	via adapter T008180 for snap-on mounting on 35 mm [1.38"] top-hat DIN rail	chromated	G300004	-
Enclosure blind		48 x 24 mm [1.89 x 0.94"]	for cut-out 45 x 22.2 mm [1.77 x 0.94"] and cut-out 50 x 25 mm [1.97 x 0.98"]	anthracite	G003836	-
					incl. in delivery	

incl. in delivery



# LED pulse counters 2 counters with separate scaling (DC) Codix 52T

### Technical data

General technical d	ata	
Display		6 digits, red 7 segment LED display; 8 mm [0.32"] high
Data backup		EEPROM
Operating temperature	10 26 V DC > 26 30 V DC	-20 °C +65 °C [-4 °F +149 °F] -20 °C +55 °C [-4 °F +131 °F] (non-condensing)
Storage temperature		-25 °C +70 °C [-13 °F +158 °F]

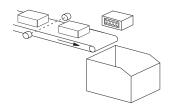
Inputs		
Polarity of inputs		programmable, NPN or PNP
		for all inputs
Input resistance		approx. $5  \text{k}\Omega$
Counting frequency		max. 60 kHz, can be damped to 30 Hz
Minimum pulse duration of the		5 ms
reset input		
Input switching level (HTL)		
	LOW	0 0.2 x U <sub>B</sub> (V DC)
	HIGH	0.6 x U <sub>B</sub> 30 V DC
Input switching level at 4 30 V	DC	
	LOW	0 2 V DC
	HIGH	4 30 V DC

Electrical characteristics		
Supply voltage	1030 VDC, with integrated reverse polarity protection	
Current consumption	max. 40 mA	
EMC standards	EN 55011 class B, EN 61000-6-2, EN 61000-6-3, EN 61326-1	
UL approval	file E128604	

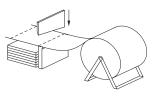
Mechanical characteristics	
Housing	front panel mount 48 x 24 mm [1.89 x 0.94"] acc. to DIN 43700; RAL 7021, dark grey
Protection	IP65 (front side)
Weight	approx. 50 g [1.76 oz]
Vibration resistance acc. to EN 60068-2-6	10 55 Hz / 1 mm [0.04"] / 30 min
Shock resistance acc. to EN 60068-2-27	100 G: 2 ms 10 G: 6 ms

#### Application examples for the dual totalizer

- Logging of piece count and overall total
- Totalizing of flow volumes, quantities and other scalable media
- Counting tasks, such as quantities and piece counting
- Accessories, 0EM or retrofit equipment for production machinery
- Piece counting on die-cutters, presses, extruders, wood-processing machines, drilling machines, pick-and-place machines, guillotines, special vehicles
- Measurement of two different values in just one device: e.g. with 2 inputs both the piece count and the number of packages can be counted
- Recording of the total results from 2 work-shifts



Total piece count as well as packing units

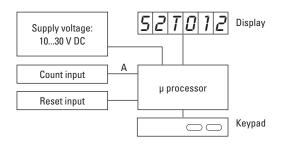


Individual and total quantities



Individual and total quantity from 2 work-shifts

#### **Block diagram**



#### **Terminal assignment**



PIN	
1	10 30 V DC
2	0 V GND
3	INP A
4	-
5	Reset



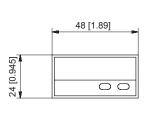
## **LED** pulse counters

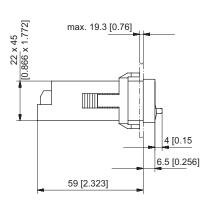
## 2 counters with separate scaling (DC)

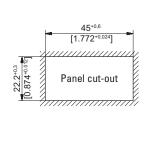
Codix 52T

#### **Dimensions**

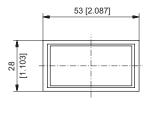
Dimensions in mm [inch]

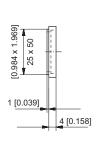


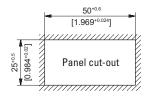




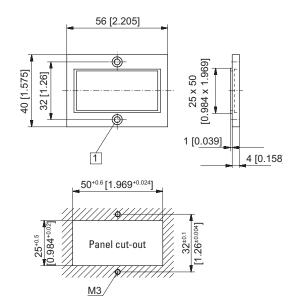
#### Front bezel for clip mounting (included in delivery)







#### Front bezel for screw mounting (included in delivery)



1 Countersinking Af3, DIN 74