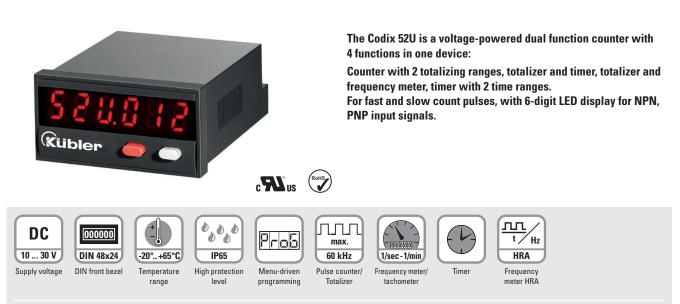


# **Multifunction devices, electronic**

LED dual function displays

Universal with dual functions, 4 combinations (DC)



## Powerful

- Fast count and frequency input input frequency max. 60 kHz (can be damped to 30 Hz for mechanical contacts).
- Robust housing IP65 protected.
- Very bright LED display, 8 mm high, 6 digits.
- Very accurate precise frequency measurement principle (HRA-High Rate Accuracy System)
   Frequencies up to 38 Hz are calculated using time-interval (period duration) measurement. Frequencies > 38 Hz are calculated using a special time base (gate time) measurement. A very high accuracy of < 0.1 % is achieved, even with very short gate times. The resulting measurement is available after a max. of 50 ms.
- Short start-up time detects input pulses just 16 msec after being switched on => no pulses are lost with a simultaneous motor start-up.

## **User-friendly and universal**

- Large keys can also be operated when wearing gloves.
- Programming:
  - Simple uniform menu-driven programming and operation.
     Possible to enter the programming also during operation with a confirmation prompt.
  - Pressing the right key switches between displays.
- Individually programmable scaling: multiplication and division factor (0.0001...99.9999), to display corresponding engineering units, e.g. position in 1/10 mm and speed in RPM.
- Separate factors for frequency- and pulse counting.
- Inputs: as an alternative to the HTL inputs, devices are available with a 4 ... 30 V DC input level, for use as parallel displays to PLCs.
- Timer specials: timer or hours-run meter with various Start/Stop measurements, time range settings in hours, minutes or seconds, with decimal point. Resolutions up to 1/1000 can be programmed.

### Order code

# 6.52U . 01 2 . 3 X 0

- a Input switching level
- 0 = Standard (HTL) 1)
- A = 4 ... 30 V DC

#### Delivery specification

- Counter
- Mounting clip
   Front bezel for screw mounting (T008181) 56 x 40 mm [2.20 x 1.57"],
- panel cut-out 50 x 25 mm [1.97 x 0.98"] Front bezel for clip mounting (T008180) 53 x 28 mm [2.09 x 1.10"],
- Pront bezer for clip mounting (1008180) 53 x 28 mm [2.09 x 1.10 ], panel cut-out 50 x 25 mm [1.97 x 0.98"]
   Gasket
- Gasket
   Instruction manual, multilingual

1) Stock types

1



# Multifunction devices, electronic

LED dual function displaysUniversal with dual functions, 4 combinations (DC)Codix 52U				52U		
Accessories / Mounting examples						
Sealing cover GO08300 grey GO08301 black alternatively	0	Counter		P		Mounting clip (included in delivery)
only in conjuction with adapter front bezel 60 x 50 mm N003001						
Transparent cover N003002	Gask N5110	<b>et</b> (optional) 19				
		Type / size	Description		Order no.	suitable gasket
Adapter front bezel		53 x 28 mm [2.09 x 1.10"]	for cut-out 50 x 25 mm [1.97 x 0.98"] to cut-out 45 x 22.2 mm [1.77 x 0.94"]	grey black anthracite	T008164 T008165 T008180	N511015
	·	56 x 40 mm [2.20 x 1.57"]	for cut-out 50 x 25 mm [1.97 x 0.98"] to cut-out 45 x 22.2 mm [1.77 x 0.94"] screw mounting	black anthracite	<b>T008161</b> T008181	N511045
		72 x 36 mm [2.83 x 1.42"]	for cut-out 68 x 33 mm [2.68 x 1.30"] to cut-out 45 x 22.2 mm [1.77 x 0.94"]	black and silver anodised as set	162704Set	-
		60 x 50 mm [2.36 x 1.97"]	for cut-out 54 x 29 mm [2.13 x 1.14"] to cut-out 45 x 22.2 mm [1.77 x 0.94"] screw mounting	black	N003001	N511005
		48 x 48 mm [1.89 x 1.89"]	for cut-out 45 x 45 mm [1.77 x 1.77"] to cut-out 45 x 22.2 mm [1.77 x 0.94"]	black	T008883	-
Sealing cover IP65	T	K1	only in conjuction with adapter front bezel 60 x 50 mm N003001	transparent / grey transparent / black	G008300 G008301	-
Transparent cover IP65		1 Dv (mounted on bezel)	cover lockable, for cut-out 54 x 29 mm [2.13 x 1.14"], only in conjuction with adapter front bezel 60 x 50 mm N003001	transparent / black	N003002	N511019
Gasket counter			48 x 24 mm (for installation in adapter front bezel) 49 x 25 mm		N511029 N511034	
Mounting frame	ESN55 Decement	cut-out 50 x 25 mm [1.97 x 0.98"]	via adapter T008180 for snap-on mounting on 35 mm [1.38"] top-hat DIN rail	chromated	G300004	-
Enclosure blind		48 x 24 mm [1.89 x 0.94"]	for cut-out 45 x 22.2 mm [1.77 x 0.94"] and cut-out 50 x 25 mm [1.97 x 0.98"]	anthracite	G003836	-
	,	1	,	·	incl. in delivery	

# **Multifunction devices, electronic**

## LED dual function displays

Universal with dual functions, 4 combinations (DC)

Codix 52U

ibler

#### Technical data

General technical data				
Display		6 digits, red 7 segment LED display; 8 mm [0.32"] high		
Data backup		EEPROM		
Operating temperature	10 26 V DC > 26 30 V DC	-20 °C +65 °C [-4 °F +149 °F] -20 °C +55 °C [-4 °F +131 °F] (non-condensing)		
Storage temperature		-25 °C +70 °C [-13 °F +158 °F]		

Electrical characteristics			
Supply voltage	1030 V DC, with integrated reverse polarity protection		
Current consumption	max. 40 mA		
EMC standards	EN 55011 class B, EN 61000-6-2, EN 61000-6-3 EN 61326-1		
UL approval	file E128604		

front panel mount 48 x 24 mm [1.89 x 0.94"] acc. to DIN 43700;

10 ... 55 Hz / 1 mm [0.04"] / 30 min

RAL 7021, dark grey

approx. 50 g [1.76 oz]

IP65 (front side)

100 G: 2 ms 10 G: 6 ms

Inputs		
Polarity of inputs	programmable, NPN or PN	
Input resistance	approx. 5 k $\Omega$	
Counting frequency <sup>1)</sup>	max. 60 kHz, can be damped to 30 Hz	
Display range timer frequency meter	0.001 s 999999 h 1/min or 1/sec	
Minimum pulse duration of the reset input	5 ms	
Input switching level (HTL)		
LOW	0 0.2 x U <sub>B</sub> [V DC]	
HIGH	0.6 x U <sub>B</sub> 30 V DC	
Input switching level at 4 30 V DC		
LOW	0 2 V DC	
HIGH	4 30 V DC	
Accuracy	< 0.1 %	
	frequency meter, tachometer	

#### Applications for dual functions

Vibration resistance acc. to EN 60068-2-6

Shock resistance acc. to EN 60068-2-27

**Mechanical characteristics** 

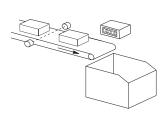
Housing

Protection

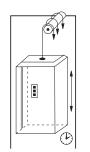
Weight

- Pulse and frequency (speed)

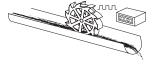
   e.g. production data acquisition: total piece count
   and speed on OEM equipment, flow rate measuring
   systems total flow and current flow
- 2 pulse counters Measurement of batch and total piece count or of daily production count and total count values
- Pulse and time (maintenance counter) Used in the lift industry as trip counters and hoursrun meters and on production machines for piece and time counting, flow and time measurement, materials handling time and quantities
- 2 timers Measurement of total time and orderspecific times, maintenance intervals and total time, time of day and total time



Piece count on conveyor and production speed



Trip counter and hours-run



Flow rate and total volume

# übler

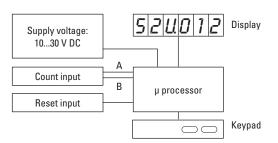
# Multifunction devices, electronic

## LED dual function displays

# Universal with dual functions, 4 combinations (DC)

#### Codix 52U

#### **Block diagram**



#### **Terminal assignment**



PIN	DC version
1	10 30 V DC
2	0 V GND
3	INP A
4	INP B
5	Reset

Function of the inputs INP A, INP B

#### Counter with 2 totalizing ranges:

INP A: Dynamic count input counter 1 and counter 2 **INP B: Inactive** 

## Totalizer and timer:

INP A: Dynamic count input for totalizer INP B: Start/Stop or gate input for timer

#### Totalizer and frequency meter:

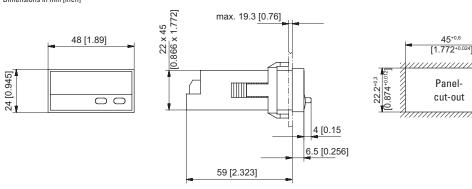
INP A: Dynamic count input/frequency input INP B: Inactive

#### Timer with 2 time ranges:

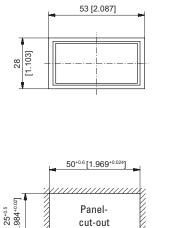
INP A: Start input (depends on input type) INP B: Start/Stop or gate input for timer (depends on input type)

#### **Dimensions**

Dimensions in mm [inch]

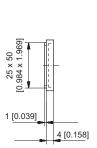


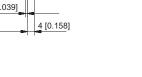
#### Front bezel for clip mounting (included in delivery)



Panel-

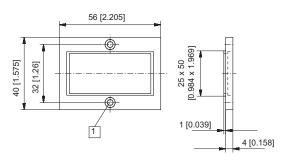
cut-out 

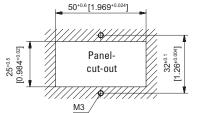




#### Front bezel for screw mounting (included in delivery)

45<sup>+0,6</sup>





1 Countersinking Af3, DIN 74